and

Responses to the First & Second Year Teacher Survey created by the Alabama Association of Colleges for Teacher Education

for

Athens State University

Administered by the Alabama State Department of Education

September 2024

Disclaimer:

Section I: Certificates Issued

The candidates presented as completers represent individuals who completed a program within the past 60 calendar months that applied for and received their professional certificate within the 2022-2023 academic year.

Section II: Assessment Pass Rates

The test takers in this section are those individuals who completed assessments during the 2022-2023 academic year. These individuals may be completers who were recommended for certification during this period; however, they may still be currently enrolled candidates in programs. The individuals listed as certified are not necessarily the same individuals listed in this section.

Section III: Survey Results

The program completers who did this survey are a part of the Alabama Teacher Mentoring Program (ATMP). The completers self-identify. They may be individuals who completed programs within any timeframe. The only requirement is that these individuals have less than two years of professional teaching experience.

Report Card and Survey Information

Educator Preparation Institutional Report Card Performance on Required Content Knowledge and Pedagogy

To earn an Alabama educator certificate, based on completion of a traditional approach, an applicant must complete an approved program with a prescribed grade point average (GPA) and meet assessment requirements. Prior to September 1, 2018, assessment requirements included a written test of pedagogical knowledge, Principles of Learning and Teaching (PLT), and Praxis content test specific to the teaching field or subject for which certification is sought. Effective September 1, 2018, edTPA, a performance assessment, replaced the PLT. No exceptions are made with regard to these requirements.

Response to the First & Second Year Teacher Survey created by the Alabama Association of Colleges for Teacher Education

Historically:

Alabama Association of Colleges for Teacher Education members developed a survey to be administered electronically to first-year teachers who, during the 2017-2018 school year, completed an Alabama State Board of education-approved undergraduate (Class B) or alternative master's degree (Class A) program leading to their first or initial Professional Educator Certificate. A companion survey was administered electronically to the employers of those first-year teachers.

Currently:

Data provided in this report include a summary of survey categories and the percentage of first and second year teachers who strongly agreed, agreed, disagreed that their program prepared them to teach successfully. The data also provide the percentage of employers who rated their first and second year teachers as teacher leader, effective teacher, or ineffective teacher.

Section I: Certificates Issued

Athens State University - Program Information

Program	Approval	& Accr	editation
---------	----------	--------	-----------

College Accredited/Approved Status

Athens State University Accredited Yes

Athens State University Approved Yes

Total # of Certificates Earned Program Sum of Total Earned

Total	212
Class B	212
Class A	0

Nationally Recognized Programs

Program	Concentration	Recognized by
Class A	No programs recognized	Not Applicable
Class B	No programs recognized	Not Applicable

Section II: Assessment Pass Rates

Educator Preparation Institutional Report Card

Performance on Required Content Knowledge and Pedagogy

Athens State University - Bachelor's - Principle of Learning and Teaching

Recognized by

* - Information not reported for less than five test takers

Nationally Recognized Programs

Class B No programs recognized Not Applicable

Program Concentration

of Class B Certificates Earned

212

Test Heading	Subtest	Total Test	Passed	Passed	Passed	Passed	Passed	Passed
		Takers	After 1	After 1	After 2	After 2	After 3+	After 3+
			Attempt	Attempt%	Attempts	Attempts%	Attempts	Attempts %

Program Approval & Accreditation

Accredited	Yes
Approved	Yes

Athens State University - Bachelor's - NOT IN ED Praxis Content Tests

* - Information not reported for less than five test takers

of Class B Certificates Earned

212

Test Heading	Subtest	Total Test Takers	Passed After 1 Attempt	Passed After 1 Attempt%	Passed After 2 Attempts	Passed After 2 Attempts%	Passed After 3+ Attempts	Passed After 3+ Attempts %
Elementary Education	Multiple Subjects: Mathematics	73	56	77 %	10	14 %	7	10 %
Elementary Education	Multiple Subjects: Science	67	39	58 %	13	19 %	15	22 %
Elementary Education	Multiple Subjects: Social Studies	72	47	65 %	14	19 %	11	15 %
English Language Arts	English Language Arts	14	11	79 %	1	7 %	2	14 %
Mathematics	Mathematics	*	*	*	*	*	*	*
Performing Arts	Performing Arts	*	*	*	*	*	*	*
Sciences	Sciences	*	*	*	*	*	*	*
Social Studies	Social Studies	9	4	44 %	2	22 %	3	33 %
Special Education	Multiple Subjects: Mathematics	20	14	70 %	4	20 %	2	10 %
Special Education	Multiple Subjects: Science	20	15	75 %	2	10 %	3	15 %
Special Education	Multiple Subjects: Social Studies	19	15	79 %	0	0 %	4	21 %

Nationally Recognized Programs

Program	Concentration	Recognized by
Class B	No programs recognized	Not Applicable

Program Approval & Accreditation

Accredited	Yes
Approved	Yes

Athens State University - Bachelor's - IN ED Praxis Content Tests

of Class B Certificates Earned

212

Test Heading	Subtest	Total Test Takers	Passed After 1 Attempt	Passed After 1 Attempt%	Passed After 2 Attempts	Passed After 2 Attempts%	Passed After 3+ Attempts	Passed After 3+ Attempts %
Early Childhood Education	Early Childhood Education	37	31	84 %	3	8 %	3	8 %
Early Childhood Education	Teaching Reading	35	13	37 %	5	14 %	17	49 %
Elementary Education	Multiple Subjects: Reading	*	*	*	*	*	*	*
Elementary Education	Teaching of Reading	70	45	64 %	8	11 %	17	24 %
Health/Physical Education	Health/Physical Education	10	4	40 %	0	0 %	6	60 %
Special Education	Core Knowledge/ Application	30	28	93 %	1	3 %	1	3 %
Special Education	Multiple Subjects: Reading	*	*	*	*	*	*	*

Nationally Recognized Programs

Program	Concentration	Recognized by
Class B	No programs recognized	Not Applicable

Program Approval & Accreditation

Accredited	Yes
Approved	Yes

^{* -} Information not reported for less than five test takers

Athens State University - Bachelor's - Foundations of Reading

* - Information not reported for less than five test takers

of Class B Certificates Earned

212

Test Heading	Subtest	Total Test Takers	Passed After 1 Attempt	Passed After 1 Attempt%	After 2	Passed After 2 Attempts%	After 3+	Passed After 3+ Attempts %
Foundations of Reading	Foundations of Reading	10	9	90 %	1	10 %	0	0 %

Nationally Recognized Programs

Program	Concentration	Recognized by
Class B	No programs recognized	Not Applicable

Program Approval & Accreditation

Accredited	Yes
Approved	Yes

Athens State University - Bachelor's - edTPA

* - Information not reported for less than five test takers

of Class B Certificates Earned

212

Test Heading	Subtest	Total Test Takers	Passed After 1 Attempt	Passed After 1 Attempt%	Passed After 2 Attempts	Passed After 2 Attempts%	Passed After 3+ Attempts	Passed After 3+ Attempts %
Early Childhood Education	Early Childhood Education	39	38	97 %	1	3 %	0	0 %
Elementary Education	Elementary Education	76	72	95 %	4	5 %	0	0 %
English Language Arts	English Language Arts	17	17	100 %	0	0 %	0	0 %
Health/Physical Education	Health/Physical Education	10	9	90 %	1	10 %	0	0 %
Mathematics	Mathematics	9	7	78 %	2	22 %	0	0 %
Performing Arts	Performing Arts	*	*	*	*	*	*	*
Sciences	Sciences	*	*	*	*	*	*	*
Social Studies	Social Studies	9	8	89 %	1	11 %	0	0 %
Special Education	Special Education	16	16	100 %	0	0 %	0	0 %

Nationally Recognized Programs

Program	Concentration	Recognized by
Class B	No programs recognized	Not Applicable

Program Approval & Accreditation

Accredited	Yes
Approved	Yes

Athens State University - Master's - Principle of Learning and Teaching

* - Information not reported for less than five test takers

of Class A Certificates Earned

0

Test Heading Subtest	Total Test	Passed	Passed	Passed	Passed After	Passed	Passed
	Takers	After 1	After 1	After 2	2 Attempts%	After 3+	After 3+
		Attempt	Attempt%	Attempts		Attempts	Attempts %

Program Approval & Accreditation

Accredited/Approved Status

Accredited	Yes
Approved	Yes

Program Concentration Recognized by

Class A No programs recognized Not Applicable

Athens State University - Master's - IN ED Praxis Content Tests

* - Information not reported for less than five test takers

of Class A Certificates Earned

0

Test Heading	Subtest	Total Test	Passed	Passed	Passed	Passed After	Passed	Passed After
		Takers	After 1	After 1	After 2	2 Attempts%	After 3+	3+ Attempts
			Attempt	Attempt%	Attempts		Attempts	%

Program Approval & Accreditation

Accredited/Approved Status

Accredited	Yes
Approved	Yes

Program Concentration Recognized by

Class A No programs recognized Not Applicable

Athens State University - Master's - IN ED Praxis Content Tests

* - Information not reported for less than five test takers

of Class A Certificates Earned

0

Test Heading	Subtest	Total Test	Passed	Passed	Passed	Passed After	Passed	Passed After
		Takers	After 1	After 1	After 2	2 Attempts%	After 3+	3+
			Attempt	Attempt%	Attempts		Attempts	Attempts %

Nationally Recognized Programs

Program	Concentration	Recognized by
Class A	No programs recognized	Not Applicable

Program Approval & Accreditation

Accredited	Yes
Approved	Yes

Athens State University - Master's - Foundations of Reading

* - Information not reported for less than five test takers

of Class A Certificates Earned

0

Test Heading	Subtest	Total Test	Passed	Passed	Passed	Passed After	Passed	Passed
		Takers	After 1	After 1	After 2	2 Attempts%	After 3+	After 3+
			Attempt	Attempt%	Attempts		Attempts	Attempts %

Nationally Recognized Programs

Program	Concentration	Recognized by
Class A	No programs recognized	Not Applicable

Program Approval & Accreditation

Accredited	Yes
Approved	Yes

Athens State University - Master's - edTPA

* - Information not reported for less than five test takers

of Class A Certificates Earned

0

Test Heading	Subtest	Total Test	Passed	Passed	Passed	Passed After	Passed	Passed After
		Takers	After 1	After 1	After 2	2 Attempts%	After 3+	3+
			Attempt	Attempt%	Attempts		Attempts	Attempts %

Program Approval & Accreditation

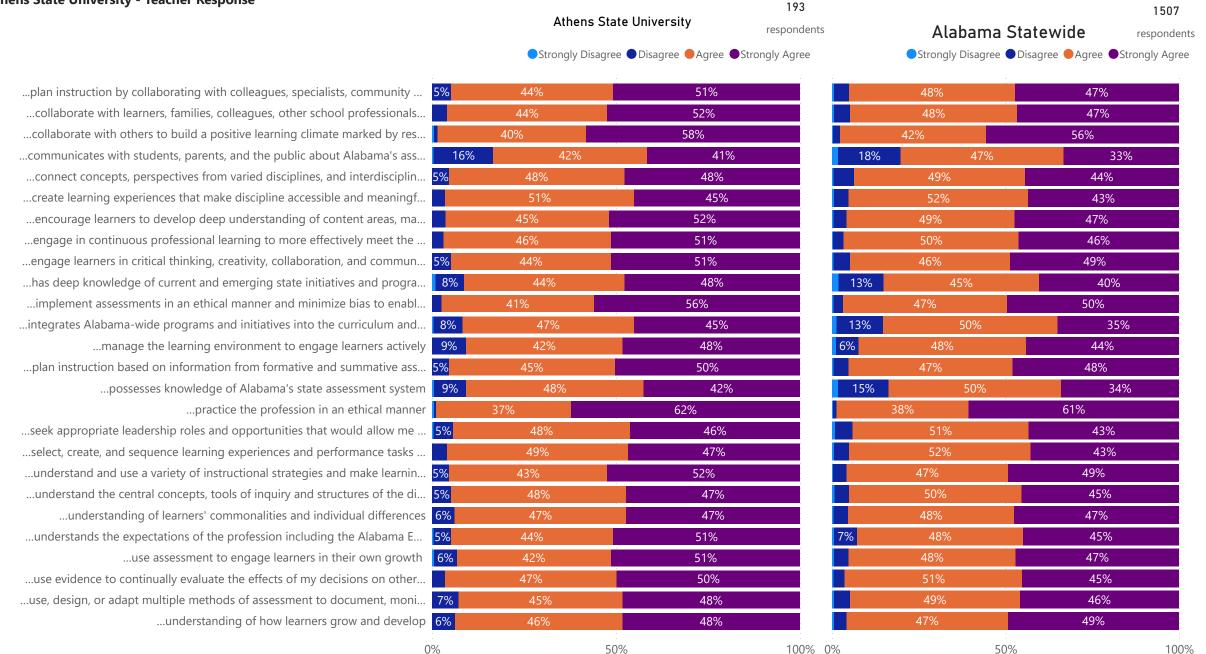
Accredited/Approved Status

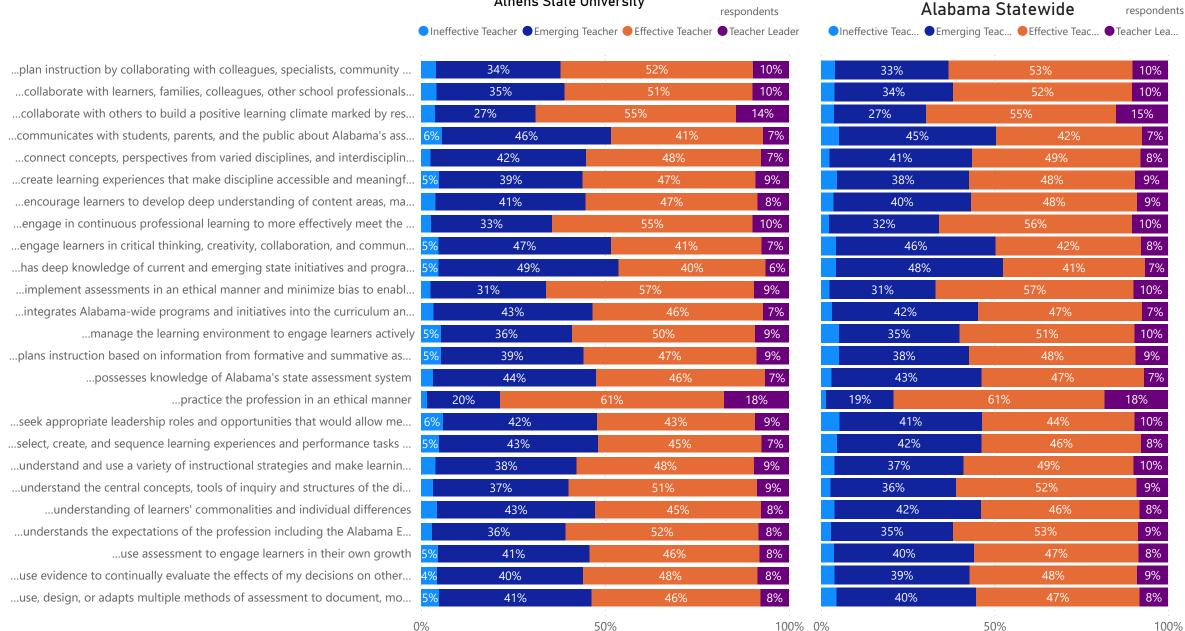
Accredited	Yes
Approved	Yes

Nationally Recognized Programs

Program	Concentration	Recognized by
Class A	No programs recognized	Not Applicable

Section III: Survey Results

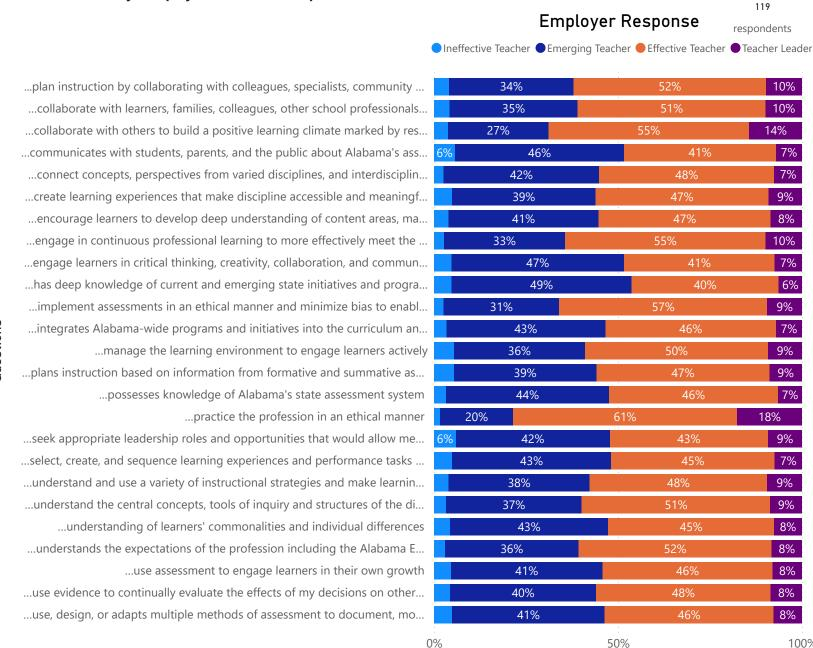


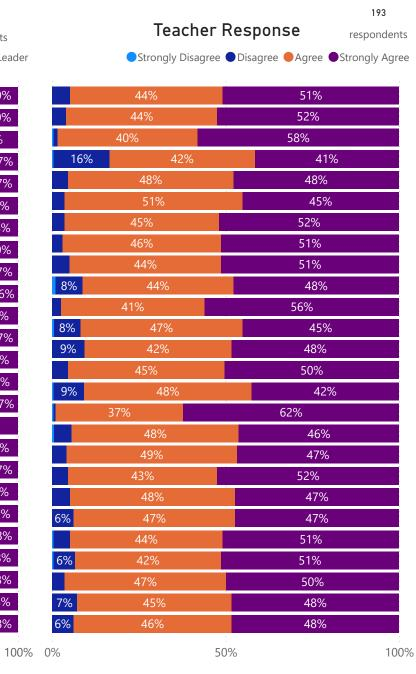


Athens State University

119

804





10%

10%

14%

7%

7%

9%

8%

10%

7%

6%

9%

7%

9%

9%

7%

9%

7%

9%

9%

8%

8%

8%

8%

8%